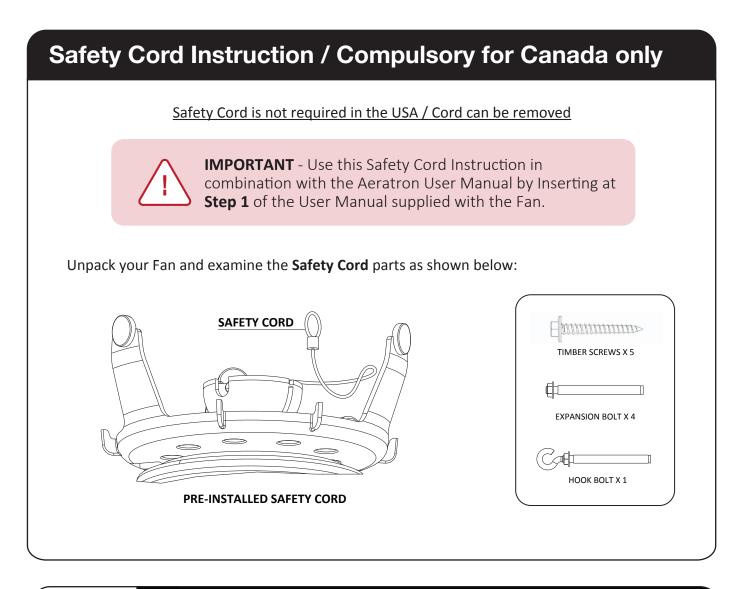
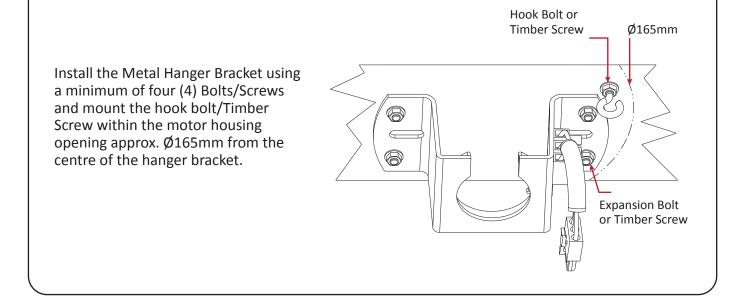
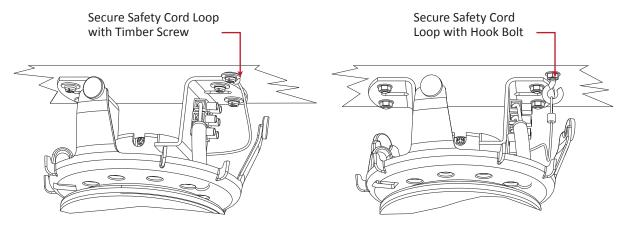
AERATRON



STEP 1 Mounting the Metal Hanger Bracket



STEP 2 Secure the Safety Cord



Wooden Ceiling (use Timber Screws)

Concrete Ceiling (use Expansion Bolts)

Locate Suspension Ball in Hanger Bracket and secure the (loop) of the Safety cord to the hook expansion bolt or secure the Safety cord loop to the Ceiling with the Timber Screw.

Ensure the safety cord is not stretched otherwise it will hinder the receiver sliding through the hanger bracket.



IMPORTANT – Continue at STEP 5 (Connecting the Receiver) of the User Manual supplied with the Fan to complete the installation.



IMPORTANT – Aeratron strongly recommends that the fan suspension system is examined regularly, at least ones in every two years.

Thank you. Your Aeratron team.

AERATRON

Safety Cord Edition 2020/07